阅读申明

- 1.本站收集的数据手册和产品资料都来自互联网,版权归原作者所有。如读者和版权方有任何异议请及时告之,我们将妥善解决。
- 2.本站提供的中文数据手册是英文数据手册的中文翻译,其目的是协助用户阅读,该译文无法自动跟随原稿更新,同时也可能存在翻译上的不当。建议读者以英文原稿为参考以便获得更精准的信息。
- 3.本站提供的产品资料,来自厂商的技术支持或者使用者的心得体会等,其内容可能存在描 叙上的差异,建议读者做出适当判断。
- 4.如需与我们联系,请发邮件到marketing@iczoom.com,主题请标有"数据手册"字样。

Read Statement

- 1. The datasheets and other product information on the site are all from network reference or other public materials, and the copyright belongs to the original author and original published source. If readers and copyright owners have any objections, please contact us and we will deal with it in a timely manner.
- 2. The Chinese datasheets provided on the website is a Chinese translation of the English datasheets. Its purpose is for reader's learning exchange only and do not involve commercial purposes. The translation cannot be automatically updated with the original manuscript, and there may also be improper translations. Readers are advised to use the English manuscript as a reference for more accurate information.
- 3. All product information provided on the website refer to solutions from manufacturers' technical support or users the contents may have differences in description, and readers are advised to take the original article as the standard.
- 4. If you have any questions, please contact us at marketing@iczoom.com and mark the subject with "Datasheets".



LH7A400 CARD ENGINE

CARD ENGINE ADVANTAGE

- Reduce Time to Market
 - → 6 to 9 month savings
- Product-Ready Hardware Platform
- Production Quality Software
- Engineering Support

PRODUCT HIGHLIGHTS

- Ready to run Windows® CE BSP Bootloader/Monitor
- Board Support Packages
- Custom Linux or Windows CE
- device driver deveopment

ORDERING INFORMATION

Zoom[™] Starter Development Kit (Model # SDK-LH7A400-10-6416)

CUSTOMER SUPPORT

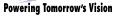
Logic provides technical support for Application Development Kits. Various support packages are available: contact us for more information

CONTACT

For more information on our Embedded Product Solutions, please contact Logic Sales at www.logicpd.com or 612.672.9495.











The LH7A400 Card Engine is a compact, product-ready hardware and software solution for developing embedded products with less time, less cost, less risk ... more innovation.

The use of custom application/peripheral boards make the Card Engine the ideal foundation for OEMs developing embedded computing products. The Card Engine includes BSPs that integrate seamlessly with OS development tools. The Card Engine provides a common reference pin-out on its expansion connectors, which enables customers to easily migrate to next generation microprocessors and technology, when new functionality or performance is required.



LH7A400 Final Custom Card Engine Baseboard Product

Actual Size (2.37" x 2.67")

- Processor Sharp LH7A400 32 bit ARM922TDMI RISC microprocessor
 - Running up to 200 MHz (0 to 70 Degrees C) with 100 MHz bus speed
 - Running up to 166 MHZ (-40 to 85 Degrees C) with 83 MHz bus speed
- SDRAM Memory 32 or 64 MBytes
- Flash Memory NOR or NAND
 - 0, 16, or 32 Mbytes NOR
 - 0, 64, or 128 Mbytes NAND
- **Display** Programmable color LCD controller
 - Built in driver supports up to 800 x 600 x 16 bpp color (1024 x 768 x 8 bit color)
 - Supports STN, Color STN, HR-TFT, AD-TFT, TFT
- **Touch Screen** Four wire resistive touch controller (ADS7843)
- Network Support 10/100 BASE-T Ethernet controller (application/debug)
 - SMSC LAN 91C111 (MAC & PHY)
- Audio Audio Codec (Wolfson WM9708)
- **Memory Card Expansion**
 - CompactFlash Type 1 card (memory mode only)

 - PCMCIA of CF (2 slots)
- USB 1 device interface (USB 2.0 Full Speed) Serial Ports 3 X 16C550 like, standard UARTS
- IrDA SIR supports up to 115.2 Kbps
- **GPIO** Programmable depending on peripheral requirements
- SPI
- **Real Time Clock**
- Software
 - BSPs: Windows CE, Linux1, VxWorks1
- -LogicLoader[™] (bootloader/monitor)

- Smart Card Interface (ISO7816)

- MMC

- Mechanical
 - Compact Size: 2.37" (60.2 mm) long x 2.67" (67.8 mm) wide x 0.17" (4.4 mm) high
 - 144 pin SODIMM Connector for connection to custom peripheral board
 - Two high density 80-pin expansion connectors for peripheral access
- **Application Development Kits**
 - Zoom[™] Starter Development Kit
- Zoom™ Integrated Development Kit (Avail Q3' 04)
- ¹ Third Party ports available from Sharp

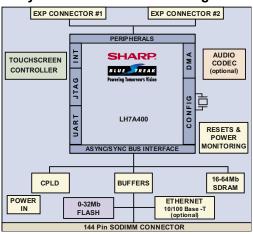
BSPs & SOFTWARE

SYSTEM ON MODULES

PRODUCT DEVELOPMENT SERVICES



System on Module Block Diagram



Actual size (60.2mm x 67.8 mm)

The Card Engine CPLD provides the following functionality:

- CF Card Support (memory mode only)
- ISA-like bus interface
- SMSC LAN91C111 wired LAN bus interface and power control logic
- Buffer control logic
- Chip select decoder logic
- Flash program control logic
- Processor mode control logic
- IC code revision register
- PCMCIA Support logic

The CPLD code is available free of charge for customers designing the Card Engine into their final product or for purchase if implementing in a custom board solution.

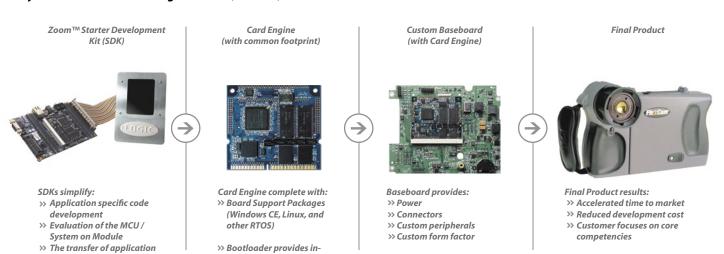
Please contact Logic Sales at product.sales@logicpd.com for more information.

Standard System on Module Configuration

Logic Model Number	SDRAM	Nor Flash (MB)	NAND Flash (MB)	Ethernet	Audio	Touch	Temp. Rating
CENGLH7A400-10-400BC	32	0	0	-	-	Υ	0 to 70 deg C
CENGLH7A400-10-403EC	32	16	0	-	Υ	Υ	0 to 70 deg C
CENGLH7A400-10-402HC	32	8	0	Y	Y	Y	0 to 70 deg C
CENGLH7A400-10-503HC	64	16	0	Υ	Υ	Υ	0 to 70 deg C
CENGLH7A400-10-504HC	64	32	0	Υ	Υ	Υ	0 to 70 deg C
CENGLH7A400-10-402HI	32	8	0	Υ	Υ	Υ	-40 to 85 deg C
CENGLH7A400-10-504HI	64	32	0	Υ	Υ	Υ	-40 to 85 deg C

Please contact Logic for custom configurations and availability

System on Module Advantage: Less time, less cost, less risk ... More Innovation



APPLICATION DEVELOPMENT KITS

code, OS and BSPs into

production

BSPs & SOFTWARE

field device management,

manufacturing, and test

capabilities

SYSTEM ON MODULES

PRODUCT DEVELOPMENT SERVICES