## 阅读申明

- 1.本站收集的数据手册和产品资料都来自互联网,版权归原作者所有。如读者和版权方有任何异议请及时告之,我们将妥善解决。
- 2.本站提供的中文数据手册是英文数据手册的中文翻译,其目的是协助用户阅读,该译文无法自动跟随原稿更新,同时也可能存在翻译上的不当。建议读者以英文原稿为参考以便获得更精准的信息。
- 3.本站提供的产品资料,来自厂商的技术支持或者使用者的心得体会等,其内容可能存在描 叙上的差异,建议读者做出适当判断。
- 4.如需与我们联系,请发邮件到marketing@iczoom.com,主题请标有"数据手册"字样。

# **Read Statement**

- 1. The datasheets and other product information on the site are all from network reference or other public materials, and the copyright belongs to the original author and original published source. If readers and copyright owners have any objections, please contact us and we will deal with it in a timely manner.
- 2. The Chinese datasheets provided on the website is a Chinese translation of the English datasheets. Its purpose is for reader's learning exchange only and do not involve commercial purposes. The translation cannot be automatically updated with the original manuscript, and there may also be improper translations. Readers are advised to use the English manuscript as a reference for more accurate information.
- 3. All product information provided on the website refer to solutions from manufacturers' technical support or users the contents may have differences in description, and readers are advised to take the original article as the standard.
- 4. If you have any questions, please contact us at marketing@iczoom.com and mark the subject with "Datasheets".

### BUSSMANN SERIES

## SS-5H

### 300V Subminiature, radial leaded, time-delay fuses



#### **Product description**

- Radial leaded, time delay with high breaking capacity
- Designed to IEC60127-3
- Plastic cap and base, flammability UL 94V0
- Protects against harmful overcurrents in primary and secondary applications
- Small rectangular-leaded design utilizes less board space
- High frequency vibration: MIL-STD-202F, Method 201A
- · Halogen free, lead free, RoHS compliant

#### **Applications**

Primary and secondary circuit protection:

- · Power supplies
- · Notebooks and laptops
- · Appliances and white goods
- · Lighting ballasts
- Power adapters
- · Set top boxes
- · LED/LCD televisions and displays
- · Air conditioners
- · Battery chargers

#### **Agency information**

- UL Recognition: File E19180, Guide JDYX2/ JDYX8
- VDE: 40031800
- TUV: J50190080
- · CQC: 11012056980
- PSE: JET 1641-31007-1006 (1- 5A); JET 1641-31007-1007 (6.3A)
- KC: SU05011-11001 (1~2.5A); SU05011-11002 (3.15~6.3A)

#### **Ordering**

Specify part number and packaging suffix as shown

**Part number** SS-5H-1A Packaging suffix -AP

#### **Packaging suffixes**

#### 250V Version

- -AP (1000 parts Ammo pack, Pitch =12.7mm)
- -BK (200 parts in a polybag, Lead L=4.3 ±0.3mm)
- -BK2 (200 parts in a polybag, Lead L=21 ±3.0mm)

#### 300V Version

- -APH (1000 parts Ammo pack, Pitch =12.7mm)
- -BKH (200 parts in a polybag, Lead L=4.3 ±0.3mm)
- -BK2H (200 parts in a polybag, Lead L=21 ±3.0mm



#### **Electrical characteristics**

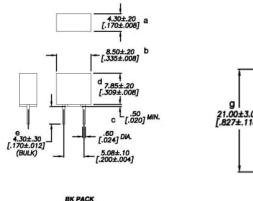
I <u>.</u>	1.5l <sub>n</sub> min minute	2.1I <sub>n</sub> max minute	2.75l <sub>n</sub> min ms	2.75l <sub>n</sub> max s	4I min ms	4I <sub>n</sub> max s	10l <sub>n</sub> min ms	10l <sub>n</sub> max ms
1A - 6.3A	60	2	400	10	150	3	20	150

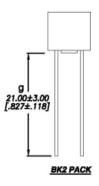
#### **Product specifications**

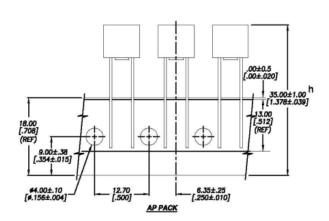
Part number	Voltage rating¹ AC	Interrupting rating at rated voltage (50Hz) AC (amps)	Typical DC cold resistance $^2$ (m $\Omega$ )	Typical melting <sup>3</sup> I <sup>2</sup> t (A2s)	Typical voltage drop⁴ (mV)	VDE <sup>1</sup>	TUV¹	CURUs <sup>1</sup>	CQC1	KC¹	PSE+ JET¹
SS-5H-1A	300	100	78	7.4	94.5	Χ	Χ	Χ	Χ	Χ	Х
SS-5H-1.25A	300	100	57	12.8	87	Χ	Χ	Χ	Χ	Χ	Χ
SS-5H-1.6A	300	100	43	23	79	Χ	Χ	Χ	Χ	Χ	Х
SS-5H-2A	300	100	31.2	29.8	75	Χ	Χ	Χ	Χ	Χ	Х
SS-5H-2.5A	300	100	23.0	40.3	73.5	Χ	Χ	Χ	Χ	Χ	Х
SS-5H-3.15A	300	100	17.5	67	62.5	Χ	Χ	Χ	Χ	Χ	Х
SS-5H-4A	300	100	12	87	60.5	Χ	Χ	Х	Χ	Χ	Х
SS-5H-5A	300	100	7.35	120	43	Χ	Χ	Χ	Χ	Χ	Х
SS-5H-6.3A	300	100	7.4	176	59	Χ	Χ	Х	Χ	Χ	Х

CQC and KC-Mark voltage rating only 250Vac. VDE, TUV, cURus and PSE voltage ratings given at both 250Vac and 300Vac

#### Dimensions and packaging (mm)





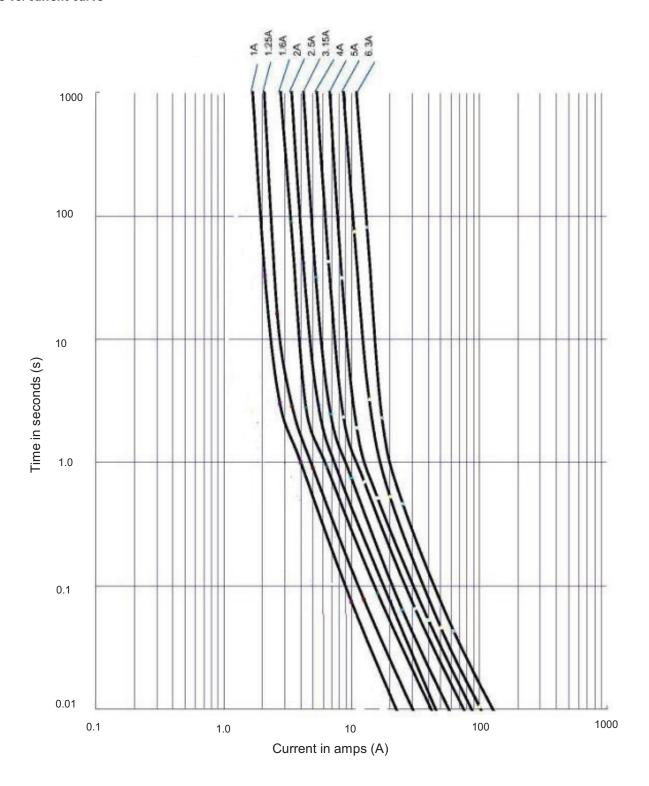


<sup>2.</sup> Typical cold resistance (measured at <10% of rated current)

<sup>3.</sup> I2T value is measured at 10I DC

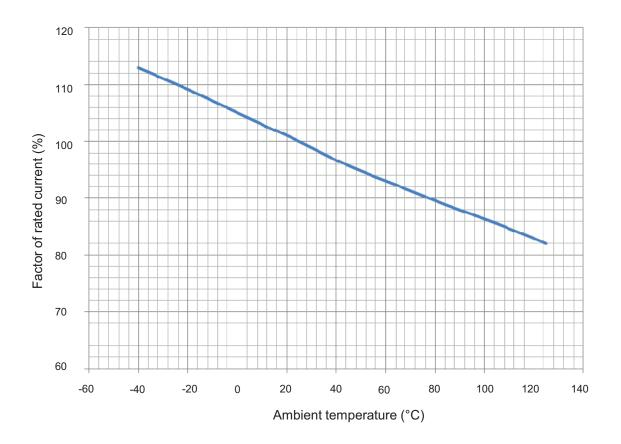
<sup>4.</sup> Typical voltage drop (voltage drop was measured at 20°C ambient temperature at rated current)

#### Time vs. current curve



#### Temperature derating curve

Normal Operating Temperature: 25°C±2°C

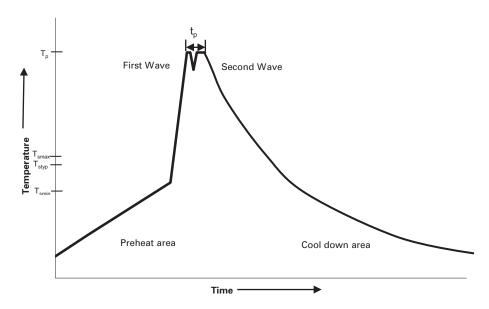


#### **Environmental data**

Operating temperature -40°C to 125°C w ith proper correction factor applied
Storage temperature -10°C to 40°C
Solderability-EIA-186-9E Method 9
High Frequency Vibration Test-Withstands 10-55Hz per MIL-STD-202F, Method 201A
Endurance Test-IEC60127-3/4

#### Wave solder profile

Reflow soldering not recommended



#### Reference EN 61760-1:2006

Profile Fea	ture	Standard SnPb Solder	Lead (Pb) Free Solder		
Preheat	• Temperature min. (T <sub>smin</sub> )	100°C			
	• Temperature typ. (T <sub>styp</sub> )	120°C	120°C		
	• Temperature max. (T <sub>smax</sub> )	130°C	130°C		
	Time (T <sub>smin</sub> to T <sub>smax</sub> ) (t <sub>s</sub> )	70 seconds	70 seconds		
$\Delta$ preheat to max Temperature		150°C max.	150°C max.		
Peak temperature (Tp)*		235°C – 260°C	250°C – 260°C		
Time at peak temperature $(t_p)$		10 seconds max 5 seconds max each wave	10 seconds max 5 seconds max each wave		
Ramp-down r	rate	~ 2 K/s min ~3.5 K/s typ ~5 K/s max	~ 2 K/s min ~3.5 K/s typ ~5 K/s max		
Time 25°C to 25°C		4 minutes	4 minutes		

#### Manual solder

350°C, 4-5 seconds (by soldering iron), generally manual hand soldering is not recommended.

Life Support Policy: Eaton does not authorize the use of any of its products for use in life support devices or systems without the express written approval of an officer of the Company. Life support systems are devices which support or sustain life, and whose failure to perform, when properly used in accordance with instructions for use provided in the labeling, can be reasonably expected to result in significant injury to the user.

Eaton reserves the right, without notice, to change design or construction of any products and to discontinue or limit distribution of any products. Eaton also reserves the right to change or update, without notice, any technical information contained in this bulletin.

Eaton Electronics Division 1000 Eaton Boulevard Cleveland, OH 44122 United States www.eaton.com/elx

© 2015 Eaton All Rights Reserved Printed in USA Publication No. 4416 BU-MC15043 October 2015

